Emergency Information Dissemination and Exercise Systems

Austin Riddle, Cole Markham Jim Wall, Ph.D., Keith Biggers, Paul Bilnoski

TCAT Texas Center for Applied Technology

Designed to make a difference



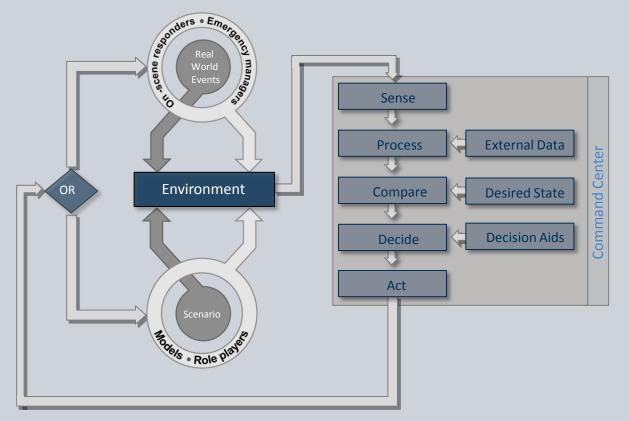
Outline

- Background
- Eclipse Technologies
- Projects and Customers
 - Leveraging existing investments/reuse
 - Component based application development
- Contributions to the community
- Current challenges
- Lessons Learned
- Demo
- Questions?

A Tale of Two Realities

Modified Lawson's Command and Control Model

- The well-known command and control model developed by Joel Lawson provides a valuable framework for the construction of a training environment for supporting the decision-making process for emergency managers.
- A modified version of Lawson's command and control model shows how real world and simulated feeds can be separately managed to allow the training environment to be extended to support an operational environment.



- Concrete Goals
 - Provide collaborative tools for information authoring and dissemination
 - Support the production of a Common Operating Picture (COP)

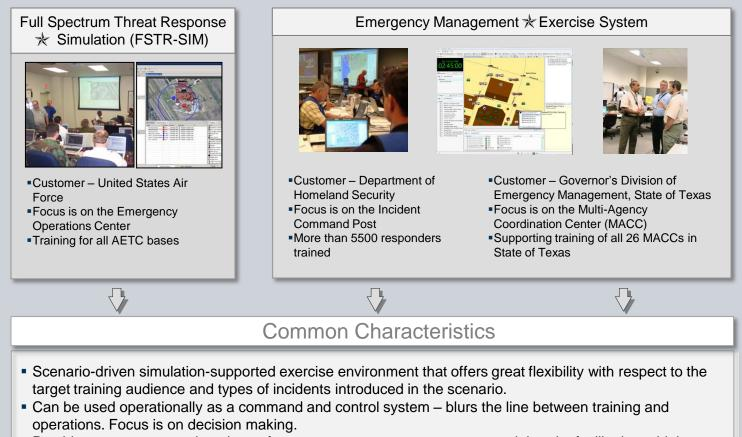
Eclipse to the Rescue

- Rich Client Platform (RCP) enables us to produce pluggable Java-based desktop applications that can compete with natively written ones
- Graphical Editing Framework (GEF) enables us to produce novel interfaces for dealing with collaborative authoring and information visualization
- Rich Ajax Platform (RAP) allows us to produce rich internet applications without writing much script and leverage existing investments in RCP
- Eclipse Communication Framework (ECF) gives us effective facilities that enable robust, fault-tolerant network communications for supporting distributed systems
- **Equinox** allows us to create a federation of pluggable components into our frameworks



Yes, a shameless decapitation of mighty mouse, we know, the tail gives it away.

Practice, Practice, Practice



 Provides common operating picture for emergency management personnel thereby facilitating a higher state of situational awareness for all participants.

Creating "virtual veterans" of large scale disasters, both natural and human initiated.

FSTR-SIM – Full Spectrum Threat Response Simulation

- Fully operational client-server desktop application
- Capabilities:
 - Resource management
 - Geospatial information management
 - Temporal information management
 - Collaborative scenario authoring
 - Common Operating Picture
- Eclipse Technologies
 - RCP (3.0 3.1.2)
 - GEF
 - ECF Shared Objects
 - uDig (User-friendly Desktop Internet GIS)

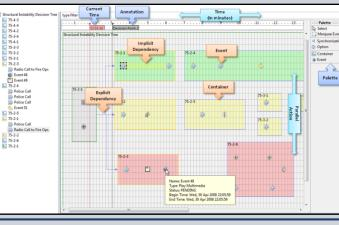


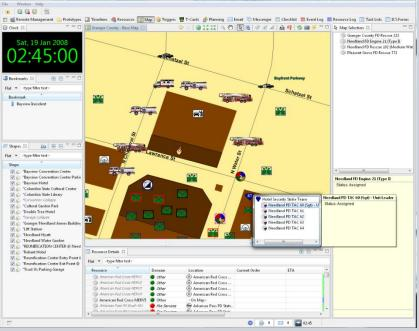


🕜 Resource Correlation Ti	meline 🗙													
),	 1		• •	• • •	Ζ.	 	3	•	 , 4	F,	 	5
Item	Alloc													
🖃 Chief 1	2													
369, Chief 1, SUV,														
369, Chief 1, SUV,														
	2			Т										Τ
🖃 Engine 8	2			Т			Π							Τ
317, Engine 8, Fire							Π							
217 Engine O Eira														

EM*ES – Emergency Management Exercise System

- Fully operational distributed desktop application
- Capabilities:
 - Resource management
 - Geospatial information management
 - Temporal information management
 - Collaborative scenario authoring
 - Common Operating Picture
 - Exercise recording and playback
- Eclipse Technologies
 - RCP (3.2 3.3)
 - GEF
 - Lucene Plugins
 - BIRT





	All Sim Traffic Over Time	
	Command Correlation Timeline 🔀	
ty	rpe filter text	
Γ.	1 2 3 4 5 6 7	
	mệCorimand Container	
	něCommand Container	
	něCommand Container Play Multimedia (Container Senji Message Chntainer	

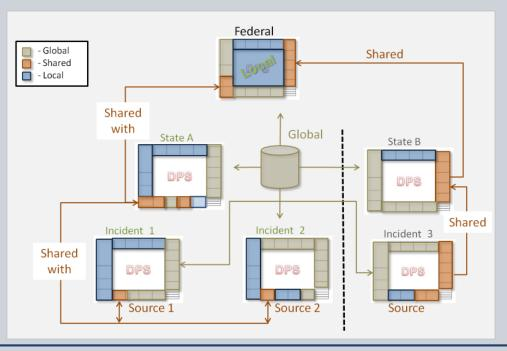
M*ES Exercise Traffic Repo

Moving Forward

- The transition from FSTR-SIM to EM*ES was fueled by greater understanding of the Eclipse framework and ecosystem.
- Pluggable components were made more abstract and less tightly coupled.
- Focus has now shifted to the development of a powerful framework that supports a desktop and web version based on existing capabilities.
- Constraints:
 - Could not abandon initial investments in Eclipse technologies
 - Support 3rd party pluggable components
 - Reuse between web and desktop applications

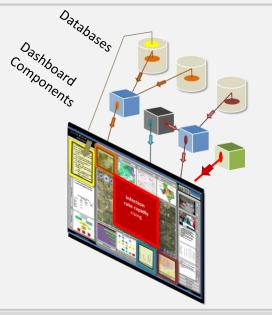
Enter the Dashboard

- Information Dashboard Framework:
 - Component based federation framework
 - Allows scoped information sharing between dashboard users, installations and echelons
- As the development of IDF continues, 3 projects have aided in the identification of framework requirements



Levels of Integration

- Visual
- Middleware (converging data streams)
- Application to Application Data Sharing
- Hybrid (any combination of the above)



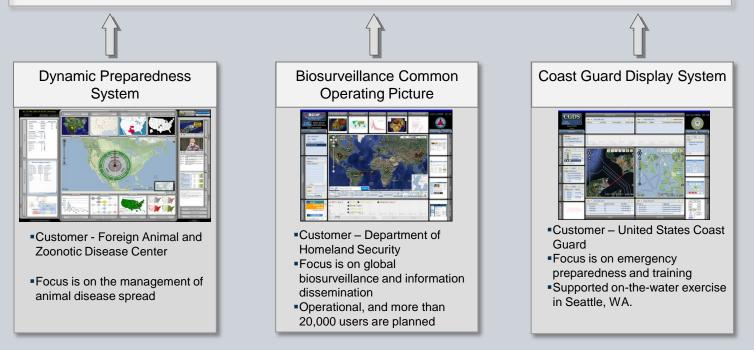
Decision Support Tools

- Manual visual integration of data
- Assisted visualization development
 using visual programming
- Automated monitoring agents

Pushing the Limits

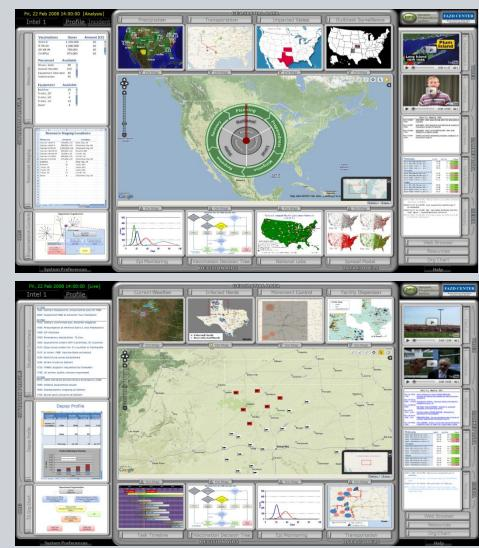
Common Characteristics

- Visual integration—side-by-side display and overlay of information allows inferences to be made.
- Information sharing—ability to selectively share information with other users.
- Common operating picture—all users can see a customizable view of common and shared data.
- Decision support—dashboard facilities support collaborative decision making.



DPS – Dynamic Preparedness System

- Prototype/Demo Application
- Based on EM*ES
- Capabilities:
 - Visual Integration of Information
 - Common Operating Picture
 - Scripted via timeline
- Eclipse Technologies
 - RCP
 - GEF
 - Equinox HTTP Registry
 - Jetty



BCOP – Biosurveillance Common Operating Picture

- Fully operational Rich Internet Application
- Capabilities:
 - Visual Integration of Information
 - URL-based components with automatic thumbnail generation
 - Hard coded widget-based components
 - Report uploading/data entry
 - Report->Event association
 - Robust filtering of reports
 - Event-based component contents/title
 - Map/Timeline integration
 - Common Operating Picture
- Eclipse Technologies
 - RAP (1.1 1.2)
 - Server-side Equinox
- Leveraged existing Eclipse knowledge and some backend bundles from previous projects
- RAP allowed for rapid application development/prototyping which allowed functional milestones to be achieved



CGDS – Coast Guard Display System

- Fully operational Rich Internet Application
- Capabilities:
 - Visual Integration of Information
 - Quick user customization of layout
 - Profile switching
 - Component switching
 - Contributions to map and timeline
 - Selective information sharing
 - Map drawing and marker placement
 - Common Operating Picture
 - Scenario recording and playback
- Eclipse Technologies
 - RAP (1.2 1.3, CVS Head)
 - Equinox HTTP Registry
- Included more RCP investments from previous projects including single-sourced UI components



Single Sourcing Issues


- User-specific Workbenches/Displays
- Getting a display outside the UI thread, no more:
 - PlatformUI.getWorkbench().getDisplay()
 - Display.getDefault()
- Model listeners need a display reference to call asyncExec()
- Timely asynchronous updates from the server require polling from the client-side, this is not built-in

A UICallback is not suited for session long usage

• SWT Resources (e.g., Color, Image, Font) are handled differently, use JFace and Theme support

Current Challenges

- RCP Desktop Systems
 - Single sourcing after the fact
- RAP Dashboard Systems
 - Memory footprint issues on client and server
 - Scalability (20,000 users?)
 - Client software, IE 6.0!
 - Servlet container/web server
 - Lazy content providers to avoid script timeouts, breaks sorting
 - Reconnect to same session



Contributions to the Community

- Primary contributions to RAP
 - Bug reports
 - Widget improvements
 - Patches
 - Rigorous government security evaluation



Lessons Learned

- Look before you leap!
 - There is probably an Eclipse project that can help you do what you need.
 - Try to understand the paradigm, not just the API.
- Be in collaboration with Eclipse project teams via Newsgroups and Bugzilla.
 - You would be surprised at how helpful they can be.

Demo

- EM*ES
- CGDS